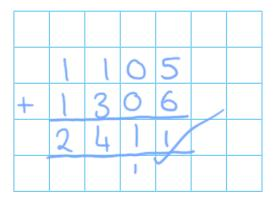
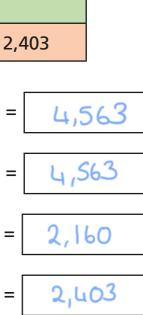


c)			Th	ŀ	-	Т	0			
			2	4	4	1	1			
		_	1	,	3	0	6			
			1		1	0	5			
Соі	mple	ete t	he ⁻	fac	ct f	fam			th	
4,563										
					Ζ,	,160				
2,160 + 2,403										
2,403 + 2,160										
4,563 - 2,							03)] :	
4,563 - 2,160] =	
Тес	ddy	is w	orki	ing	j o	ut 5	5,671	+	32	
		Tł	ι ŀ	1	Т	0				
		5	6	>	7	1				
	+	3	2	2	5					
		8	c	1	2	1				
	ddy	chec a go								

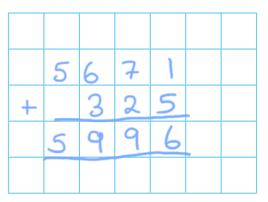
What addition should he do? Check Teddy's calculation.



ne bar model.



825



- ing the same addition.
- Is this a good idea? What mistake has Teddy made?



Match the inverse calculations.

$$623 + 1,240 = 1,863$$
 $2,483 - 623 = 1,860$
 $1,860 + 1,240 = 3,100$
 $2,483 + 617 = 3,100$
 $1,860 + 623 = 2,483$
 $3,100 - 1,860 = 1,240$
 $3,100 - 2,483 = 617$
 $617 + 1,866 = 2,483$
 $2,483 - 617 = 1,866$
 $1,863 - 1,240 = 623$

7

6

Complete the calculations.

Use inverse operations to check your answers.

a) 372 + 405 =



